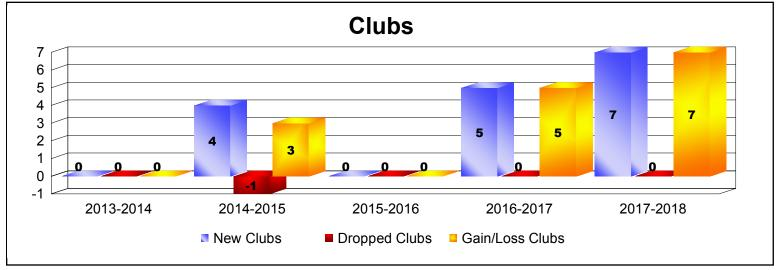
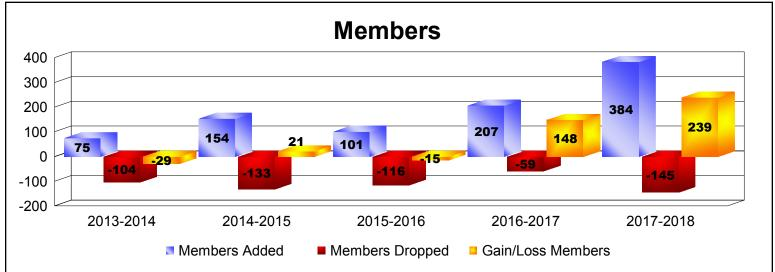
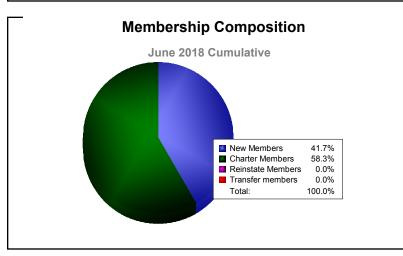
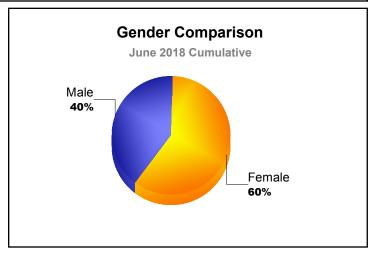
District 416 As of June 2018 Cumulative

Year	New Clubs	Dropped Clubs	Gain/ Loss Clubs	New Members	Charter Members	Reinstate Members	Transfer Members	Total Member Added	Total Members Dropped	Gain/ Loss Members
2013-2014	0	0	0	71	0	4	0	75	-104	-29
2014-2015	4	-1	3	65	82	4	3	154	-133	21
2015-2016	0	0	0	69	15	16	1	101	-116	-15
2016-2017	5	0	5	72	134	0	1	207	-59	148
2017-2018	7	0	7	160	224	0	0	384	-145	239
Average	3	0	3	87	91	5	1	184	-111	73





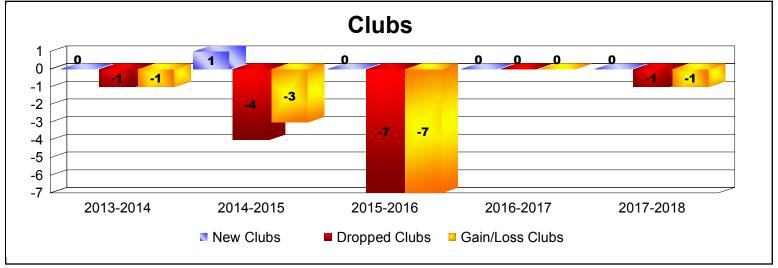


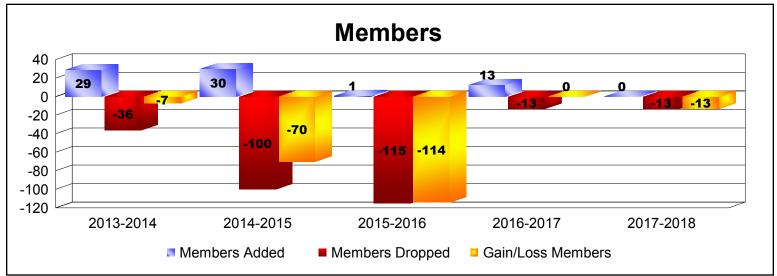


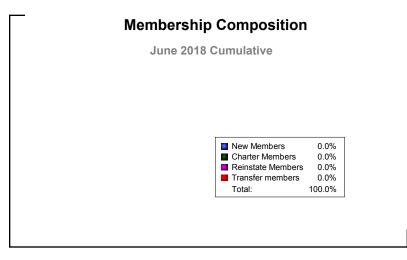
MBR0065 Page 1 of 2 8/27/2018 9:26:31AM


District 416 As of June 2018 Cumulative

Year	New Clubs	Dropped Clubs	Gain/ Loss Clubs	New Members	Charter Members	Reinstate Members	Transfer Members	Total Member Added	Total Members Dropped	Gain/ Loss Members
2013-2014	0	-1	-1	26	1	2	0	29	-36	-7
2014-2015	1	-4	-3	4	26	0	0	30	-100	-70
2015-2016	0	-7	-7	1	0	0	0	1	-115	-114
2016-2017	0	0	0	0	5	8	0	13	-13	0
2017-2018	0	-1	-1	0	0	0	0	0	-13	-13
Average	0	-3	-2	6	6	2	0	15	-55	-41









MBR0065 Page 2 of 2 8/27/2018 9:26:31AM